

Insulating with SLIMTECH

An external thermal insulation system is a layer that insulates the outside cladding of a building to improve thermal efficiency. The superior technical characteristics and aesthetic qualities of SLIMTECH tiles make them a perfect solution for elegant external thermal insulation systems.

The thermal insulation systems keep the temperature of perimeter walls at milder values, thus generating an active thermal mass that improves the thermal inertia of the building. Not only does thermal insulation reduce heat dispersion, it also optimizes the performance of the wall throughout the seasons.

In the summer, by increasing external insulation, the flow of heat that would require intensive use of air conditioning is greatly reduced.

In the winter, the walls that are insulated from the outside cold create thermal exchange almost exclusively with the internal heated space of the building.

SLIMTECH tiles, with their technical characteristics and unique beauty, are an ideal solution for thermal insulation systems.

THE STRENGTHS OF THE SLIMTECH EXTERNAL THERMAL INSULATION SYSTEMS





Superior mechanical strength





Minimum water absorption



Fireproof



Resistant to stains and smog







High frost resistance







Light and easy to install



Resistant to thermal shock





Colours are resistant to sunlight and aging



Resistant to atmospheric agents

Easy to restore original appearance in case of vandalism or graffiti

Contents

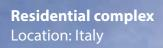
- 01
- 02 CeraVent SLIMTECH System 2.1. TYPES OF CERAVENT SLIMTECH SYSTEM
- 03 Mapetherm SLIMTECH System

3.1 - Types of Mapetherm SLIMTECH system in

INNOVATION IN EXTERNAL COVERINGS WITH CERAMIC MATERIAL

	10
INSULATION	11
ו	16
nsulation	17

8











Residence Santa Caterina Location: Italy



INNOVATION IN EXTERNAL CLADDING WITH CERAMIC MATERIALS

A private residence that opted for an external thermal insulation system to solve the problem of insulating the building and chose SLIMTECH for the exterior ceramic covering. The architect explains the reasons behind this choice.

1. What are the reasons that led you to choose an external thermal insulation system as the best solution for this project?

The renovation project was a detached family home built at the end of the 60's in a residential area in the province of Modena. At the time, houses were built without taking into consideration the restrictions and parameters that are vital to insulate buildings properly, and that are considered essential nowadays in order to achieve optimum comfort (and to cut running costs) of any home.

External thermal insulation is the method that optimizes best interior spaces.

The current regulations in Emilia Romagna let you increase the thickness of the walls of a house with no need to comply with other building restrictions (distances from boundary lines and the total surface area).

2. What benefits does SLIMTECH offer for the application of an external thermal insulation system?

I would emphasize two above all. From the point of view of appearance, the look of SLIMTECH suggests durability and elegance. The variety of the colours and different shades available in the collection can completely change the aspect of the outer shell of a building. From a technical point of view, I was convinced by the material's light weight and large sizes.

Having the option of large sizes lets you choose the best position for the tiles on the wall so that all the facades look extraordinarily harmonious, like a second skin enveloping the entire building. In the past, you could only get this look by using natural stone slabs that were very heavy, difficult to handle and not practical.



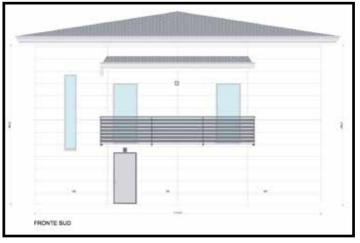
3. How did you hear about the SLIMTECH external thermal insulation systems?

We heard about SLIMTECH at trade fairs because we try to keep ahead of what's new in architecture and so I wanted to use it as soon as the occasion arose.



4. How does the external thermal insulation solution fit into the logic of new construction techniques for sustainable homes?

An external thermal insulation system guarantees a superior performance from the point of view of energy savings: proper insulation reduces the cost of heating / cooling a building and this also leads to considerable savings in terms of the $\rm CO^2$ released into the environment. What's more, all construction materials must guarantee complete recyclability and be part of a virtuous cycle, both in the production phase and at the time of their disposal.



CeraVent[®] SLIMTECH SYSTEM

SYSTEM TYPE

Thermal insulation system with micro ventilation

TYPE OF CLADDING TILES:

SLIMTECH 3PLUS and SLIMTECH 5PLUS ceramic tiles in laminated porcelain stoneware. SLIMTECH 3mm in situations where holes and/or cuts are not necessary and with sizes up to 100 x 100 cm.

OPERATIONS CARRIED OUT ON THE TILE:


None

CLADDING TILE SIZES:

100x50 cm - 100x100 cm - 150x50 cm



2.1 - Types of thermal insulations CeraVent® SLIMTECH System



1. EPS PANEL

Rigid insulation panel in sintered expanded polystyrene foam for external insulation on buildings. Its excellent performance, dimensional stability and ease of installation make it one of the most popular insulation materials.

2. XPS PANEL

Rigid insulation panel in extruded polystyrene foam for external thermal insulation.

3. PUR PANEL

Polyurethane panel, suitable as insulation for the exterior walls of buildings. Its high thermal performance makes it a particularly ideal material for excellent insulation with low thickness.

4. MINERAL WOOL PANEL

Rigid, fireproof panel in high-quality mineral wool, specifically for insulation of buildings. Its structure offers high vapour permeability, low water absorption, high mechanical strength, easy installation and excellent performance in terms of thermal and noise insulation. This drastically reduces energy consumption in summer and winter, and improves comfort indoors.

5. CORK PANEL

Panel that insulates against heat and noise, made of non-toxic natural cork granules that is totally eco-friendly, odourless, rot-proof and offers great thermal and acoustic properties.

6. FIBREBOARD PANEL

High quality fibreboard panel, specifically made for the insulation of buildings. Its technical features and high density make it an ideal product for increasing the thermal offset between walls. This improves comfort in the building both in summer and in winter.

CeraVent[®] SLIMTECH SYSTEM

SYSTEM DESCRIPTION:

Resistance to impact, improved hygrothermal characteristics and elegant looks are typical of facades cladded with CeraVent[®]. Thanks to micro-ventilation and decoupling CeraVent[®] it is possible to reduce the common long-term risks due to direct adhesion to the building, caused by humidity and frost.

CeraVent[®] decouples the cladding from the substrate and creates a layer of air that allows the circulation of about 7 lt/m² of air. The system can be used on newly fitted layers of insulation or on old and damaged substrates.

The CeraVent[®] system creates an independent covering supported safely by a system of wall plugs; this helps to neutralise the effects of any cracks and tension in the substrate.

Thanks to the CeraVent[®] system's micro-ventilation, any stagnation caused by seepage is eliminated by the vapour-tight covering; any moisture is conveyed through the channels behind the supporting matting and then flows outside.

This avoids efflorescence and detachments due to frost caused by stagnating moisture.

This solution was created in partnership with Fortlan-DIBI, a leading company in thermal and acoustic insulation for the building industry.


DIMENSIONS:

- The system is approximately 16 mm thick in addition to the thickness of any levelling plaster, the insulating panel and the covering slab.
- The standard thickness of covering tiles for this type of system is 3.5 mm.

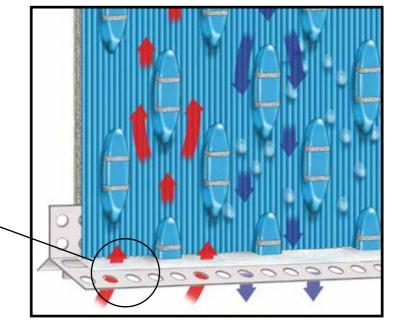
RESTRICTIONS:

Use tiles in a medium pale colour, i.e. with a reflection index in excess of 20%. Applications for maximum heights of 20 m are currently allowed.

Please contact Panariagroup's Research Centre for more details.



The special, patented CeraVent[®] matting CeraVent[®] favours drainage, ventilation and decoupling.





Planarity check

alternated



Lay Ceravent mattress from top to bottom,



with a notched trowel in a vertical direction



Apply Watec ST - joint netting





Place anchors: at least 5 per m²



Smooth and fill the mesh with a notched trowel in a vertical direction



Adhesive



Final smoothing



Double buttering (back of SLIMTECH)



Joint



Bonding of SLIMTECH



Detail of anchor









Spread the adhesive using a notched trowel vertically



Place anchors: at least 5 per m²



Position the profile and embed the mesh



Apply Ceravent reinforcing net



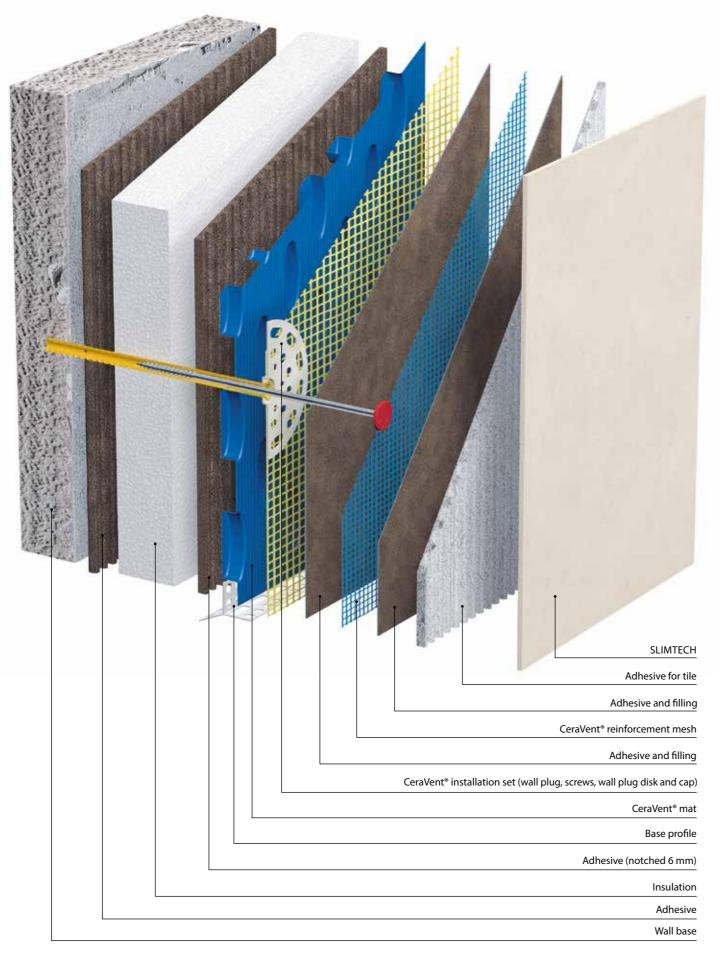
Double buttering (on wall)



Cleaning

CeraVent® SLIMTECH SYSTEM

SYSTEM COMPONENTS





SLIMTECH by Lea Ceramiche > External thermal Insulation

Mapetherm[®] SLIMTECH SYSTEM

SYSTEM TYPE

Thermal insulation system

TYPE OF CLADDING TILES:

SLIMTECH 3PLUS and SLIMTECH 5PLUS ceramic tiles in laminated porcelain stoneware. SLIMTECH 3mm in situations where holes and/or cuts are not necessary and with sizes up to 100 x 100 cm.

OPERATIONS CARRIED OUT ON THE TILE:


None


CLADDING TILE SIZES:

100x50 cm - 100x100 cm - 150x50 cm



3.1 - Types of thermal insulations Mapetherm SLIMTECH System





1. EPS PANEL

Rigid insulation panel in sintered expanded polystyrene foam for external insulation on buildings. Its excellent performance, dimensional stability and ease of installation make it one of the most popular insulation materials.

2. XPS PANEL

Rigid insulation panel in extruded polystyrene foam for external thermal insulation..

Mapetherm[®] SLIMTECH SYSTEM

SYSTEM DESCRIPTION:

Mapetherm is a system for the installation of SLIMTECH on external thermal insulation systems, and is the result of the experience of Mapei in the market of materials for installation of ceramic tiles, insulation and structural reinforcement of buildings using composite materials.

DIMENSIONS:

 \bigcirc

- The system is approximately 15 mm thick in addition to the thickness of any levelling plaster, the insulating panel and the covering slab.
- The standard thickness of covering tiles for this type of system is 3.5 mm.

RESTRICTIONS:

Use tiles in a medium pale colour, i.e. with a reflection index in excess of 20%. Applications for maximum heights of 20 m are currently allowed. Please contact Panariagroup's Research Centre for more details.






Planarity check



Position MAPETHERM BA profiles



Installation of insulation panels with double buttering (back of tile)



Application of the MAPEGRID G120 mesh



buttering



Fit the wall plugs with MAPETERM TILE FIX15



Control the flatness of the structural plaster



Bonding of SLIMTECH



Double buttering (back of SLIMTECH)



Joint





Installation of insulation panels with double









Installation of insulation panels with double buttering (on wall)



Application of first layer of PLANITOP HDM MAXI



Second layer of PLANITOP HDM MAXI




Double buttering (on wall)



Cleaning

Mapetherm[®] SLIMTECH SYSTEM

SYSTEM COMPONENTS









LEA CERAMICHE

Via Cameazzo, 21 41042 Fiorano Modenese Modena Italy

Tel +39 0536 837811 Fax +39 0536 830326 info@ceramichelea.it www.ceramichelea.com slimtech.ceramichelea.it

Panariagroup Industrie Ceramiche S.p.A.

SHOWROOM LEA CERAMICHE

Via Durini, 3 20122 Milano

Tel +39 02 76011406 showroom_milano@ceramichelea.it

LEA NORTH AMERICA, LLC 800 Clanton Road, Suite N Charlotte, NC 28217

Tel +1 704 522 6300 Fax +1 704 522 6080 info@leausa.us